	Day & Date Sunday, 26th March, 2023	Paper I II	Time 10.00 a.m. to 11.00 a.m. 11.30 a.m. to 01.30 p.m. Without break
Name of Ca Seat No. Subject(Cod Centre(Cod Catetgory PwD	,	DRAKANT	LAXMAN Floater for the Candidate
(Code) Examinatior Centre	n Shikshakmitra F	Principal Ba	of Arts, Commerce & Science, lasaheb Mhatre Educational roup No 8/B, Vikhroli (E), Mumbai



Signature of the Candidate

Important Instructions

1. The candidate is required to carry the admit card, besides Original identity proof such as Driving License, Election Card, Aadhaar Card, Passport or PAN Card etc. in absence of which candidate will not be allowed to appear for the SET examination.

2. If your admit card do not display image of your photograph, you have to paste a recent photo at appropriate place and get it attested from the Principal/competent authority.

3. The candidate must sign the attendance sheet for two sessions, in absence of which his/her OMR answer sheets will not be assessed.

4. Candidate should report to the exam center two hours before commencement of exam.
5. Use only a Blue/Black Ball Point Pen to shade the circles concerning Seat number, subject code and answers on the OMR answer sheet for papers I & II. The circle should be shaded properly, as instructed in the SET notification/prospectus.

6. There are 2 OMR Sheets, separate for each paper and Test booklet code is pre-printed & preshaded on both OMR Sheets.

7. The Candidate must ensure that the test booklet code printed & shaded on the OMR Sheet is similar to that printed on the test booklet.

 8. Ensure that the seat number & subject code are written & shaded correctly on the OMR Sheets. Failure to do this, you will get zero marks and you will be responsible for this mistake.
 9. No candidate shall be allowed to carry Calculator, Cellular-phone, Mobile Phone, Pager

9. No candidate shall be allowed to carry Calculator, Cellular-phone, Mobile Phone, Page and other electronic devices in the Examination Hall/Room.

10. Please ensure the details such as your name, subject, Centre, category, PWD Category shown in the admit card are as per your online application form.

11. No TA/DA will be paid to the candidates.

12. *Important Note for Physically Handicapped Candidates (40% or more disability)* If you are Physically Handicapped and if you are unable to write, please contact the Superintendent of your examination centre <u>with relevant documents along with request letter</u>, <u>at least 8 days in advance for writer/scribe</u>.

13. The candidate has to return the original OMR Sheet at the end of each session to the invigilator in the examination Hall/Room. However, Candidates are allowed to carry the used Test Booklets of Papers – I & II along with carbon less copy of both OMR Sheets on conclusion of SET Exam.

		y & Date , 26th March, 2023	Paper I II	Time 10.00 a.m. to 1 11.30 a.m. to 0 Without brea	11.00 a.m. 01.30 p.m.
Name of C Seat No. Subject(Co Centre(Co Catetgory PwD	ode)	: TAMBADE BHI : 603192 : Economics (11 : Mumbai (10) : ST : Not Eligible	en annai acaitar	MESH	BHUPALLER TAMBADE PHOTO OF the Candidate
(Code) Examinatio Centre	on	: (1025) (G)Tha Village, Kandiva		e of Science & Commer bai 400101	rce, Thakur

Important Instructions

1. The candidate is required to carry the admit card, besides Original identity proof such as Driving License, Election Card, Aadhaar Card, Passport or PAN Card etc. in absence of which candidate will not be allowed to appear for the SET examination.

2. If your admit card do not display image of your photograph, you have to paste a recent photo at appropriate place and get it attested from the Principal/competent authority.

3. The candidate must sign the attendance sheet for two sessions, in absence of which his/her OMR answer sheets will not be assessed.

Candidate should report to the exam center two hours before commencement of exam.
 Use only a Blue/Black Ball Point Pen to shade the circles concerning Seat number, subject code and answers on the OMR answer sheet for papers I & II. The circle should be shaded properly, as instructed in the SET notification/prospectus.

6. There are 2 OMR Sheets, separate for each paper and Test booklet code is pre-printed & preshaded on both OMR Sheets.

7. The Candidate must ensure that the test booklet code printed & shaded on the OMR Sheet is similar to that printed on the test booklet.

 8. Ensure that the seat number & subject code are written & shaded correctly on the OMR Sheets. Failure to do this, you will get zero marks and you will be responsible for this mistake.
 9. No candidate shall be allowed to carry Calculator, Cellular-phone, Mobile Phone, Pager and other electronic devices in the Examination Hall/Room.

10. Please ensure the details such as your name, subject, Centre, category, PWD Category shown in the admit card are as per your online application form.

11. No TA/DA will be paid to the candidates.

12. <u>Important Note for Physically Handicapped Candidates (40% or more disability)</u> If you are Physically Handicapped and if you are unable to write, please contact the Superintendent of your examination centre <u>with relevant documents along with request</u> <u>letter, at least 8 days in advance for writer/scribe.</u>

13. The candidate has to return the original OMR Sheet at the end of each session to the invigilator in the examination Hall/Room. However, Candidates are allowed to carry the used Test Booklets of Papers – I & II along with carbon less copy of both OMR Sheets on conclusion of SET Exam.

Signature of the Candidate

-1 March Mar	ny & Date 7, 26th March, 2023	Paper I II	Time 10.00 a.m. to 11.00 a.m. 11.30 a.m. to 01.30 p.m. Without break
Name of Candidate Seat No. Subject(Code) Centre(Code) Catetgory PwD (Code) Examination Centre	: 612376 : Commerce (50 : Mumbai (10) : ST : Not Eligible)) Ikur College	Photo of the Candidate



Signature of the Candidate

Important Instructions

1. The candidate is required to carry the admit card, besides Original identity proof such as Driving License, Election Card, Aadhaar Card, Passport or PAN Card etc. in absence of which candidate will not be allowed to appear for the SET examination.

2. If your admit card do not display image of your photograph, you have to paste a recent photo at appropriate place and get it attested from the Principal/competent authority.

3. The candidate must sign the attendance sheet for two sessions, in absence of which his/her OMR answer sheets will not be assessed.

4. Candidate should report to the exam center two hours before commencement of exam.
5. Use only a Blue/Black Ball Point Pen to shade the circles concerning Seat number, subject code and answers on the OMR answer sheet for papers I & II. The circle should be shaded properly, as instructed in the SET notification/prospectus.

6. There are 2 OMR Sheets, separate for each paper and Test booklet code is pre-printed & preshaded on both OMR Sheets.

7. The Candidate must ensure that the test booklet code printed & shaded on the OMR Sheet is similar to that printed on the test booklet.

 8. Ensure that the seat number & subject code are written & shaded correctly on the OMR Sheets. Failure to do this, you will get zero marks and you will be responsible for this mistake.
 9. No candidate shall be allowed to carry Calculator, Cellular-phone, Mobile Phone, Pager


and other electronic devices in the Examination Hall/Room. 10. Please ensure the details such as your name, subject, Centre, category, PWD Category shown in the admit card are as per your online application form.

11. No TA/DA will be paid to the candidates.

12. *Important Note for Physically Handicapped Candidates (40% or more disability)* If you are Physically Handicapped and if you are unable to write, please contact the Superintendent of your examination centre <u>with relevant documents along with request</u> <u>letter, at least 8 days in advance for writer/scribe.</u>

13. The candidate has to return the original OMR Sheet at the end of each session to the invigilator in the examination Hall/Room. However, Candidates are allowed to carry the used Test Booklets of Papers – I & II along with carbon less copy of both OMR Sheets on conclusion of SET Exam.

	y & Date , 26th March, 2023	Paper I II	Time 10.00 a.m. to 11.00 a.m. 11.30 a.m. to 01.30 p.m. Without break
Name of Candidate Seat No. Subject(Code) Centre(Code) Catetgory PwD (Code) Examination	: 603280 : Economics (11 : Mumbai (10) : ST : Not Eligible) akur College o	Photo of the Candidate
Centre			÷ 1



Signature of the Candidate

Important Instructions

1. The candidate is required to carry the admit card, besides Original identity proof such as Driving License, Election Card, Aadhaar Card, Passport or PAN Card etc. in absence of which candidate will not be allowed to appear for the SET examination.

2. If your admit card do not display image of your photograph, you have to paste a recent photo at appropriate place and get it attested from the Principal/competent authority.

3. The candidate must sign the attendance sheet for two sessions, in absence of which his/her OMR answer sheets will not be assessed.

4. Candidate should report to the exam center two hours before commencement of exam.
5. Use only a Blue/Black Ball Point Pen to shade the circles concerning Seat number, subject code and answers on the OMR answer sheet for papers I & II. The circle should be shaded properly, as instructed in the SET notification/prospectus.

6. There are 2 OMR Sheets, separate for each paper and Test booklet code is pre-printed & preshaded on both OMR Sheets.

7. The Candidate must ensure that the test booklet code printed & shaded on the OMR Sheet is similar to that printed on the test booklet.

8. Ensure that the seat number & subject code are written & shaded correctly on the OMR Sheets. Failure to do this, you will get zero marks and you will be responsible for this mistake.

9. No candidate shall be allowed to carry Calculator, Cellular-phone, Mobile Phone, Pager and other electronic devices in the Examination Hall/Room.

10. Please ensure the details such as your name, subject, Centre, category, PWD Category shown in the admit card are as per your online application form.

11. No TA/DA will be paid to the candidates.

12. <u>Important Note for Physically Handicapped Candidates (40% or more disability)</u> If you are Physically Handicapped and if you are unable to write, please contact the Superintendent of your examination centre <u>with relevant documents along with request letter</u>, <u>at least 8 days in advance for writer/scribe</u>.

13. The candidate has to return the original OMR Sheet at the end of each session to the invigilator in the examination Hall/Room. However, Candidates are allowed to carry the used Test Booklets of Papers – I & II along with carbon less copy of both OMR Sheets on conclusion of SET Exam.

	Day & Date ay, 26th March, 2023	Paper I II	Time 10.00 a.m. to 11.00 a.m. 11.30 a.m. to 01.30 p.m. Without break	
Name of Candidate Seat No. Subject(Code) Centre(Code)	e : MHASKAR JIT : 601279 : English (03) : Mumbai (10)	ENDRA NA	MDEV	
Catetgory PwD	: OBC(NCL) : Locomotor disa	ability includ , acid attack	Photo Cand victims and muscular dystrophy	
(Code) Examination Centre	No 629, 1243 Sł	narda Devi F	Arts, Science & Commerce, Plot oad, Behind Teacher's Colony, Mumbai 400051	1



Signature of the Candidate

Important Instructions

1. The candidate is required to carry the admit card, besides Original identity proof such as Driving License, Election Card, Aadhaar Card, Passport or PAN Card etc. in absence of which candidate will not be allowed to appear for the SET examination.

2. If your admit card do not display image of your photograph, you have to paste a recent photo at appropriate place and get it attested from the Principal/competent authority.

3. The candidate must sign the attendance sheet for two sessions, in absence of which his/her OMR answer sheets will not be assessed.

4. Candidate should report to the exam center **two hours before** commencement of exam.

5. Use only a **Blue/Black Ball Point Pen** to shade the circles concerning Seat number, subject code and answers on the OMR answer sheet for papers I & II. The circle should be shaded properly, as instructed in the SET notification/prospectus.

6. There are 2 OMR Sheets, separate for each paper and Test booklet code is pre-printed & preshaded on both OMR Sheets.

7. The Candidate must ensure that the test booklet code printed & shaded on the OMR Sheet is similar to that printed on the test booklet.

8. Ensure that the seat number & subject code are written & shaded correctly on the OMR Sheets. Failure to do this, you will get zero marks and you will be responsible for this mistake.

9. No candidate shall be allowed to carry Calculator, Cellular-phone, Mobile Phone, Pager and other electronic devices in the Examination Hall/Room.

10. Please ensure the details such as your name, subject, Centre, category, PWD Category shown in the admit card are as per your online application form.

11. No TA/DA will be paid to the candidates.

12. Important Note for Physically Handicapped Candidates (40% or more disability)

If you are Physically Handicapped and if you are unable to write, please contact the Superintendent of your examination centre <u>with relevant documents along with request letter</u>, at least 8 days in advance for writer/scribe.

13. The candidate has to return the original OMR Sheet at the end of each session to the invigilator in the examination Hall/Room. However, Candidates are allowed to carry the used Test Booklets of Papers – I & II along with carbon less copy of both OMR Sheets on conclusion of SET Exam.

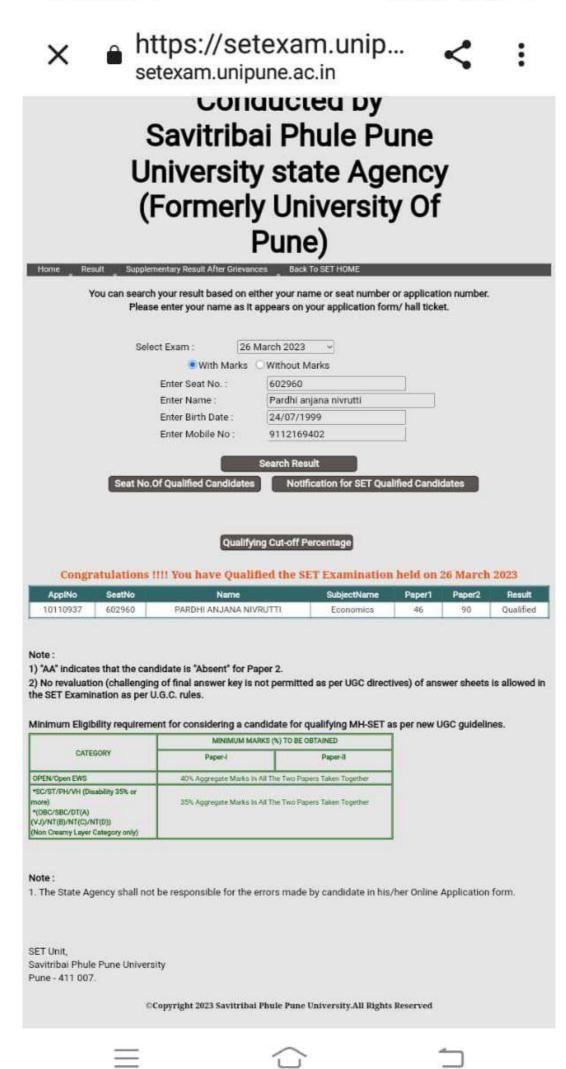
	MR16300)402 <u>.</u>	_22D.pc	lf - Reac	l-only		
-	[,		P	Q	スメ	Å	:
ign in to e	dit and save	e ch	anges	to this	file.		`
	-						
1				G AGEN	CY		
E-certificate D				•			
	ers	ity G	(MA)	Commi			
	Sin	ana	-विझान विमुक्त	a	sion		
NATIONA	L ELIGIBILIT					ROFESS	OR
NTA Ref. No: 22	0520041581			Roll No: 1	MR16300402	-	
Certified that	INDERJEET KAUR					3	2
Son/Daughter	of JAGDISH KAUR					- AL	
and RANJEET						has quali	-
the UGC-NE.	T for eligibility for S	Assista	nt Professi	vrheld on 05	-03-2023	_ in the sub	ject
			5 20 5				
	r's degree or equivale						
As per inform his/her Maste for UGC-NE		nt Pro	lessor is the				
his/her Maste for UGC-NE The date of el	igibility for Assista					ree ar equiva	
his/her Maste for UGC-NE The date of el. 1.e., 13-04-202 examination w	3, at the oth required percentage	date ge of m	arks within	two years f	iom the dat		in of
his/her Maste for UGC-NE The date of el i.e., 13-04-202 examination to UGC-NET re This is an ele	3 , as the ith required percenta- sult, i.e. by <u>12-04-20</u> retranic certificate an	date ge of m 25 ly, its i	arks within , whic withenticity	two years f hever is late and categor	rom the dat r. y in which	e of declaratio the candidate	had
his/her Maste for UGC-NE The date of el. i.e., 13-04-202 examination to UGC-NET re This is an ele appeared sho	3 , at the ith required percentages sult, i.e. by <u>12-04-20</u> octranic certificate and uld be verified p	date ge af m 25 ly, its i fram	arks within , whic nuthenticity National	two years f hover is late and categor Testing	rom the dat r. y in which Agency	e of declaratio the candidate (NTA) by	had the
his/her Maste for UGC-NE The date of el. i.e., 13-04-202 examination to UGC-NET re This is an ele appeared sho	3 , as the ith required percenta- sult, i.e. by <u>12-04-20</u> retranic certificate an	date ge af m 25 ly, its i fram	arks within , whic nuthenticity National	two years f hover is late and categor Testing	rom the dat r. y in which Agency	e of declaratio the candidate (NTA) by	had the
his/her Maste for UGC-NE The date of el i.e., 13-04-202 examination w UGC-NET re This is an ele appeared sho institution/app GR Code.	3 , at the ith required percentages sult, i.e. by <u>12-04-20</u> octranic certificate and uld be verified p	date ge af m 25 ly, its i fram his elec	arks within , whic withenticity National tronic certif	two years f hover is late and categor Testing	ram the dat r. y in which Agency (sa be verifi	e of declaratio the candidate (NTA) by ed by scanning (Row)	had the g the
his/her Maste for UGC-NE The date of el i.e., 13-04-202 examination w UGC-NET re This is an ele appeared sho institution/app GR Code.	3 , at the ith required percenta sult, i.e. by <u>12-04-20</u> vertranic certificate an uld be verified p vainting authority. To f this electronic certificate	date ge af m 25 ly, its i fram his elec	arks within , whic withenticity National tronic certif	two years f hover is late and categor Testing	ram the dat r. y in which Agency sa be verifi Ra	e of declaratio the candidate (NTA) by	had the g the
his/her Maste for UGC-NE The date of ele i.e., 13-04-202, examination to UGC-NET re This is an ele appeared sho institution/app QR Code. The validity of Date of issue 21. Note: NTA has issu Form. The ag appointment for the result	3 , at the ith required percenta sult, i.e. by <u>12-04-20</u> vertranic certificate an uld be verified p vainting authority. To f this electronic certificate	date ge of m 25 dy, its i from his elec ficute is ficute is on the bas rify the or e for any t the repes	arks within , whic authenticity National tranic certif of arever. is of information ignal records/c lates information isory available i	two years f hever is late and categor Testing licate can als provided by the provided by the provided by the provided by the	nam the dat r. y in which Agency so be verifi so be verif	e of declaration the candidate (NTA) by ed by scanning (Round) tigsh Kumar, IRS nt Director, NTA ischer online Appli e considering him/h e NTA is only respo	had the g the cation set for nsible

 \bigcirc


<

|||

4G	4	0.1	0		0
111		0:1	o	9	0



Su	Day & Date unday, 26th March, 2023	Paper I II	Time 10.00 a.m. to 11.00 a.m. 11.30 a.m. to 01.30 p.m. Without break
Name of Cand Seat No. Subject(Code) Centre(Code) Catetgory PwD	9 ()	NA SANJAY	Photo of the Candidate
(Code) Examination Centre	: (1024) (F)Tha Village, Kandiva		of Science & Commerce, Thakur ai 400101



Signature of the Candidate

Important Instructions

1. The candidate is required to carry the admit card, besides Original identity proof such as Driving License, Election Card, Aadhaar Card, Passport or PAN Card etc. in absence of which candidate will not be allowed to appear for the SET examination.

2. If your admit card do not display image of your photograph, you have to paste a recent photo at appropriate place and get it attested from the Principal/competent authority.

3. The candidate must sign the attendance sheet for two sessions, in absence of which his/her OMR answer sheets will not be assessed.

4. Candidate should report to the exam center two hours before commencement of exam.
5. Use only a Blue/Black Ball Point Pen to shade the circles concerning Seat number, subject code and answers on the OMR answer sheet for papers I & II. The circle should be shaded properly, as instructed in the SET notification/prospectus.

6. There are 2 OMR Sheets, separate for each paper and Test booklet code is pre-printed & preshaded on both OMR Sheets.

7. The Candidate must ensure that the test booklet code printed & shaded on the OMR Sheet is similar to that printed on the test booklet.

 8. Ensure that the seat number & subject code are written & shaded correctly on the OMR Sheets. Failure to do this, you will get zero marks and you will be responsible for this mistake.
 9. No candidate shall be allowed to carry Calculator, Cellular-phone, Mobile Phone, Pager

9. No candidate shall be allowed to carry Calculator, Cellular-phone, Mobile Phone, Page and other electronic devices in the Examination Hall/Room.

10. Please ensure the details such as your name, subject, Centre, category, PWD Category shown in the admit card are as per your online application form.

11. No TA/DA will be paid to the candidates.

12. *Important Note for Physically Handicapped Candidates (40% or more disability)* If you are Physically Handicapped and if you are unable to write, please contact the Superintendent of your examination centre <u>with relevant documents along with request letter</u>, <u>at least 8 days in advance for writer/scribe</u>.

13. The candidate has to return the original OMR Sheet at the end of each session to the invigilator in the examination Hall/Room. However, Candidates are allowed to carry the used Test Booklets of Papers – I & II along with carbon less copy of both OMR Sheets on conclusion of SET Exam.